TSE:9543



FY2016 2Q Financial Results (Jan.1th-Jun.30th,2016)



SHIZUOKA GAS CO.,LTD

August 5th, 2016

Contents

SHIZGAS

Ι.	Summary of Financial Results	3
	for FY2016 2Q	

II. FY2016 Forecast ... 7

IV. Supplementary Information ... 14

Disclaimer

[■] Forecasts are based on information available to the management when this was drafted.

[■] Actual financial results may significantly differ from these forecasts due to any unforeseen economic and business circumstances.

SHIZGAS

I . Summary of Financial Results for FY2016 2Q

FY2016 2Q Financial Highlights



2Q Results: Lower sales, higher profits

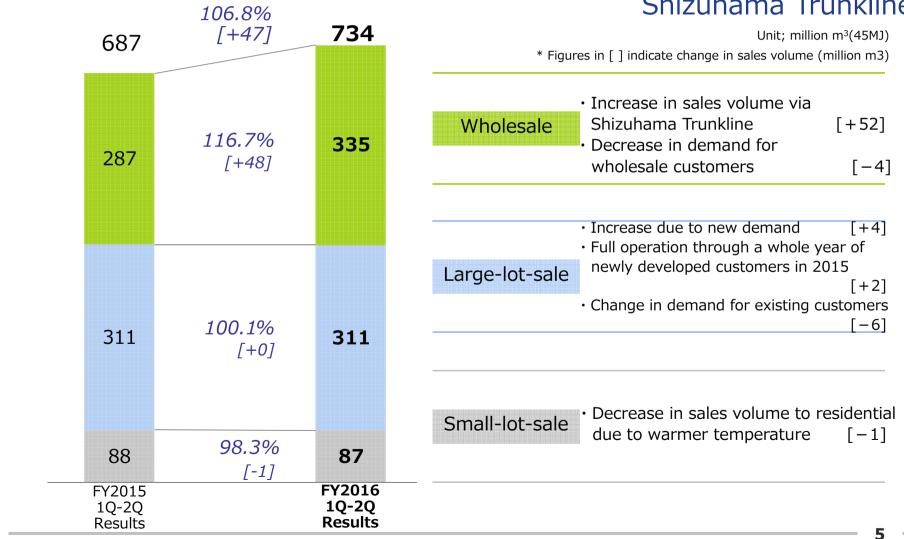
- Decrease in sliding unit prices results in lower sales; LNG price drop results in lower gas cost of sales.
- Gas sales volume up 6.8% vs. prior year
 - →Wholesale sales up 16.7% vs. prior year due to operation of Shizuhama Trunkline and other factors, Small-lot-sales decrease due to warmer weather.

	FY2015 1Q-2Q	FY2016 1Q-2Q	Change	Change(%)
● Net sales (billion yen)	82.7	60.8	-21.8	73.6
Revised operating income with Sliding time lag adjustment (billion yen)	5.3	5.7	+0.4	107.6
Operating income	8.8	11.0	+2.2	125.2
Sliding time lag	-3.5	-5.3	+1.8	_
● Gas sales volume (Non-Consolidated) (million m³,45MJ)	687	734	+47	106.8
Wholesale	287	335	+48	116.7
Large-lot-sale	311	311	+0	100.1
Small-lot-sale	88	87	△1	98.3

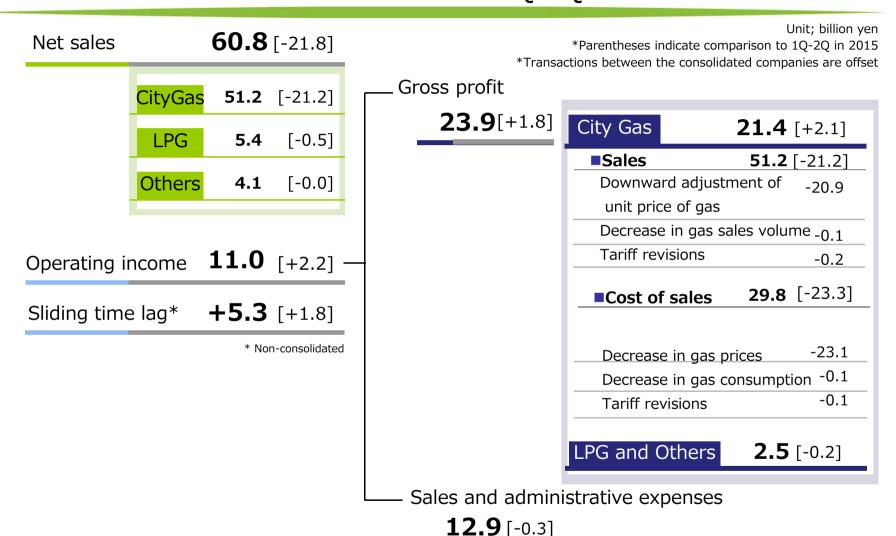
Gas Sales Volume (Non-Consolidated)



© Change factors: Increase in wholesale sales due to operation of Shizuhama Trunkline



Breakdown of Consolidated Operating Income <vs. FY2015 1Q-2Q Results> SHIZGRS

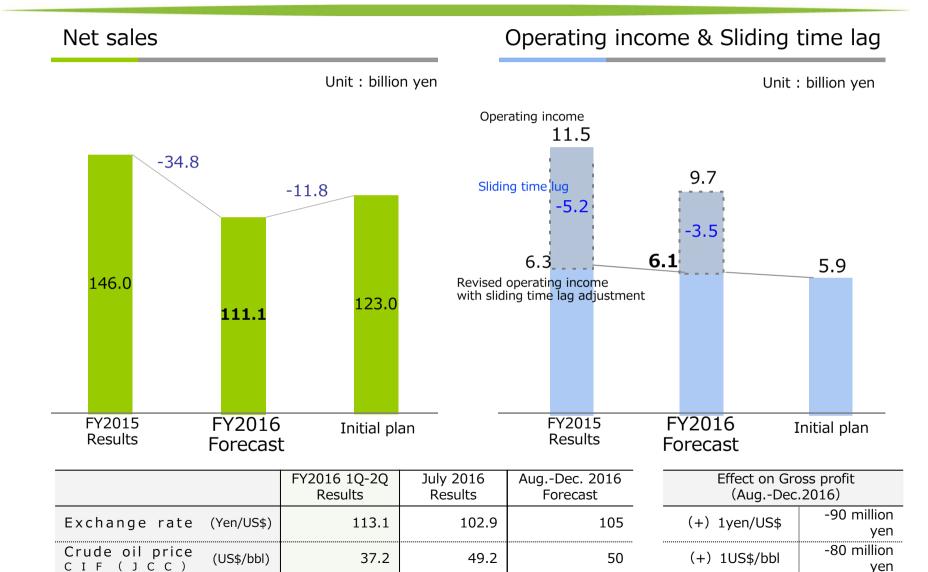


SHIZGAS

II. FY2016 Forecast

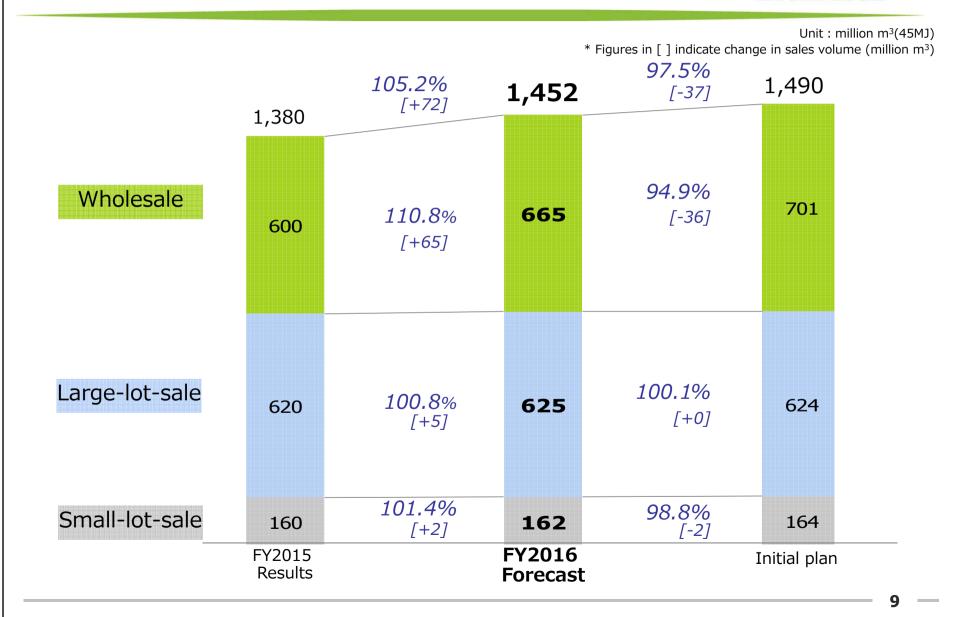
FY2016 Forecast: Net Sales and Operating Income

SHIZGAS



FY2016 Forecast: Gas Sales Volume (Non-Consolidated)

SHIZGAS



SHIZGAS

Shizuoka Gas and Power Certified as the First 'Regional PPS* in Fuji-city'



11 —

* Power Producer and Supplier who work on regional energy production and consumption.

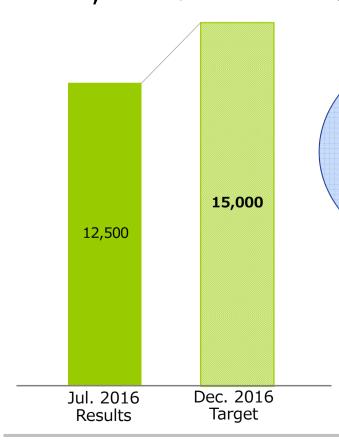
■ Contracted volume of electricity **■** Concept of Regional PPS Increase in nonresident Unit: kW population and 54,800 flow of funds 46,400 System of Regional 41,200 local energy production Regional vitalization and consumption PPS 43,700 34,100 26,100 34,200 **Development of** attractive community Residential 16,700 5,500 3,400 Commercial 8,100 We continue to work on community development and regional vitalization 5,600 6,700 **Industrial** 5,800 3,000 by utilizing system of local energy Jun. 2016 Dec. 2016 Jun. 2016 Dec. 2016 production and consumption as the Results Forecast Results Forecast first certified Regional PPS in Fuji-city. 60Hz 50Hz

Expansion of Value Creation for Residential Customer

Electricity

Number of applications for electricity

12,500 (as of Jul. 2016)



■ Launch of new service

Gas



Existing Businesses

- Home-improvement
- · Sales of gas appliances and alarms

New Businesses

- On-call service, 'Suguikune'
 Leasing service of home electric appliances for energy conservation
- · Energy-saving diagnosis,
 - 'Anata ni motto yasashii kurashi'

Expansion of solution proposition

- Discount service in combination of commodities
- ·Promotion of home energy conservation
- ·Convenience improvement etc.

New Challenge of Utilizing Reloading Facilities

- Installed reloading facilities at Shimizu LNG Terminal
- Signed the sale and Purchase agreement for LNG reloaded at Shimizu LNG Terminal in June 2016
- Develop LNG market for small-medium size tankers in Asia



First Half of FY2016 Initiatives



Jan. Sales of condominiums which adopting T-Grid system started.

Accepting applications for low-voltage electricity contracts started.

Feb. Construction of cogeneration devices at chemical manufacturers started.

Apr. Sales of Low-voltage electricity started.

Fuji power plant went into operation.

Leasing service of home electric appliances for energy conservation launched.

On-call Service, 'Suguikune', launched.

May. Construction of 'Shizuoka hydrogen refueling station' announced.

Received M&A awarded, sponsored by Development Bank of Japan Inc.

Jun. Shizuoka Gas and Power was certified as the first 'Regional PPS in Fuji-city'.

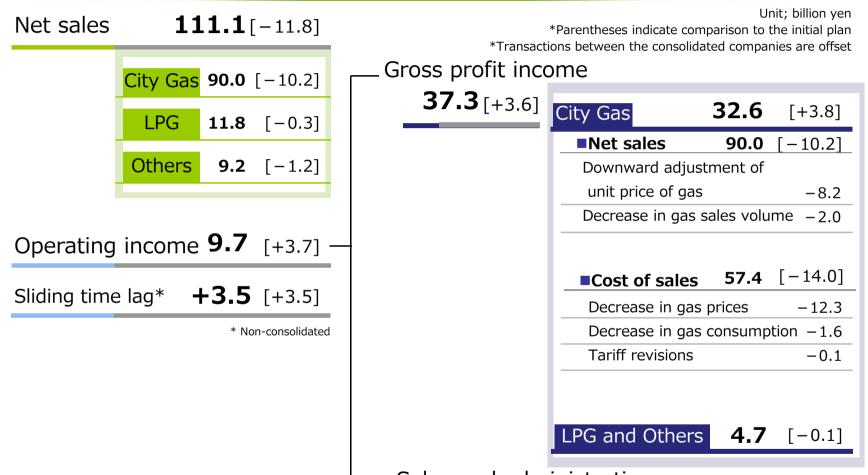
The sale and Purchase agreement for LNG reloaded at Shimizu LNG Terminal signed

Aug. Service of energy-saving diagnosis, 'Anata ni motto yasashii kurashi', launched.



IV. Supplementary Information

FY2016 Forecast: Breakdown of Consolidated Operating Income <vs. Initial Plan> SHIZGOS



Sales and administrative expenses

27.6[-0.0]

Gas Sales Plan (Non-Consolidated) <vs. FY2015 1Q-2Q Results> SHIZGRS



Unit: million m³

		FY2016 1Q-2Q Results	FY2015 1Q-2Q Results	Cha	nge %	FY2016 Forecast
Gas sales volume		734	687	+47	106.8	1,452
	Own sale	398	399	- 1	99.7	787
	Residential	51	52	- 1	97.7	86
	Commericial	32	32	-0	98.6	68
	Industrial	316	315	+0	100.1	633
	Wholesale	335	287	+48	116.7	665

\ Large-lot-sale (A part of "Own sale") >

Gas sales volume	311	311	+0	100.1
Share in the total sale	78.2%	77.9%		

625 79.4%

※ Large-lot-sale: Annual contract quantity are 100 thousand m³

Statement of Income

<vs. FY2015 2Q Results> SHIZGRS



Unit: billion yen

		FY2016 2Q Results	FY2015 2Q Results	Change	%
Net sales		60.8	82.7	-21.8	73.6
	Cost of sales	36.8	60.6	-23.7	60.9
Gross Profit		23.9	22.1	+1.8	108.5
Sales and adminidtrative expenses		12.9	13.2	-0.3	97.3
	Salaries expenses	5.0	5.0	+0.0	101.3
	Other expenses	4.4	4.6	-0.2	94.7
	Depreciation	3.4	3.5	-0.1	95.0
Opataring income		11.0	8.8	+2.2	125.2
Ordinary income		11.4	8.7	+2.6	130.4
Net income		7.6	5.5	+2.0	137.6

FY2016 Forecast
111.1
73.7
37.3
27.6
10.3
10.1
7.1
9.7
10.2
6.6